















BAMBACH®

SADDLE SEAT

Improves sitting posture, relieves pain, reduces fatigue, reduces stiffness in joints, increases mobility, improves circulation.



1. CHOOSE YOUR SADDLE SHAPE



Bambach standard seat



Bambach cutaway seat



Bambach small seat



Bambach large seat

2. TELL US YOUR HEIGHT SO WE CAN FIT THE PERFECT LIFT STEM

Medium stem - 1.52m to 1.85m tall (5ft to 6ft 1in)

Long stem - Over 1.85m tall (6ft 1in)

Small stem - Less than 1.52m tall (5ft)

Extra small stem - Less than 1.5m tall

3. CHOOSE CASTORS





soft freewheeling



Locking when unloaded soft



Locking when loaded - soft



Glides to stop the seat moving at all

4. ADD OPTIONAL EXTRAS



Standard back rest



Foot operated height adjuster



Foot ring



Short arm rest



Long arm rest

5. NOW SELECT YOUR PREFERRED COLOUR AND FINISH

Ultraleather™ (High Quality, Easy Clean, Breathable Vinyl)



Leather



Bambach Standard £580

Bambach Standard with Backrest £740



Ergonomically constructed Seat

- Prevents and cures spinal strain
- Provides and keeps the natural sitting position of pelvis and spinal column
- Adjustable in height and tiltable seat surface
- Pelvis keeps its upright position, also when bending forward
- Seat surface is covered with genuine English leather
- 12 months guarantee



All prices ex VAT. E&OE











Dentist Stool - SRS 06

The SRS 06 has a large backrest area to hug the lower back. A moulded seat for comfort. 3 lever mechanism gives height adjustment and free float motion to the back and seat if required. Each can be used independently as free float.





Nurse Stool -SRA 09

This stool has a comfortable circular seating area. Adjustable seat height. The off-set padded backrest/ arm/torso support give

a comfortable working position. Complete with foot rest & taller gas lift



Saddle Stool - GMS 10

The saddle seating gives a seating position allowing the spine to maintain a natural 'S' shape. The saddle seating position enables you to turn and swivel while feet remain in contact with the floor maintaining in a central position which will support the back.

Nurses Simple Stool - GRS11

A general purpose stool with a comfortable swivel circular seat area. Adjustable height positioning.

£234



Ideal option to suit a budget range of equipment.

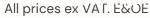




Lisburn - 028 9260 1000

www.dmiequipment.ie







MURRAY STOOLS

Wide Range of Colours

£40 surcharge per stool to use existing chair manufacturers material to match colour.

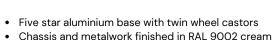
Murray Gemini Stools

Dentist Stool £520

MURR-SGEM/GT



MURR-SGEM/SAB



All Murray stools are available in wide range of colours to match any dental chair

5 year guarantee

Murray Gemini Package Dentist & Nurses Stool £1089

Murray Advance Stools

- Recently redesigned to offer very good value for money
- Tilt action and adjustable height
- Available in a variety of colours

Murray Advance Package Dentist & Nurses Stool £1025



Murray Luna Stools



MURR-HLUN/GN

Murray Saddle Stool Saddle seats help to maintain an upright posture when seated. Feet are placed flat on the floor at a greater width than possible with conventional seating. 'The weight of the legs is taken through the feet and the upper body is stabilised." MURR-SADD-S Standard height 450 - 630mm from floor

£515

Lisburn - 028 9260 1000

www.dmiequipment.ie









1.Salli Swingfit

Swing mechanism makes it possible for the user to exercise while sitting

- The width of the seat can be adjusted
- The tightness of the swing mechanism can be adjusted
- 6 cm narrower Small available



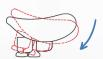
2.Salli MultiAdjuster

Seat width and tilt adjustments

6 cm narrower Small available



adjustment



Tilt mechanism



£602

3. Salli Swing

- Swing mechanism makes it possible for the user to exercise while sitting
- The tightness of the swing mechanism can be adjusted



4.Salli Twin

Seat with tilt adjustment

5.Salli Classic

Undivided seat with tilt adjustment



6. Salli Premium

- Salli SwingFit with your own name
- Black Salli Base
- Black Premium castors
- Not available as Small model
- Not available in ESD



7. Salli Light



8. Salli Slim



Salli Slim has a narrower seat than Salli Light, and is especially suitable for children and petite women.

- Single black polyurethane piece with a groove in the middle
- Salli Slim is for children, and for women who want a smaller seat
- Maximum load 100 kg
- Plastic base (Ø 580 mm for Light, Ø 480 mm for Slim) as a standard*
- · Finnish design

Basic - £202

Tilt - £227

Swing - £267

Lisburn - 028 9260 1000

www.dmiequipment.ie







Salli offers ESD (= electrostatic discharge) protected alternatives for electronics industry and office work. ESD chairs come with an antistatic upholstery, a zinc electroplated seat frame, and \varnothing 65 mm ESD castors. With Swing, SwingFit (picture), Twin, MultiAdjuster, Classic. Accessories: Elbow Rest, Stretching Support, Top & Bottom.



- Extra strong structure, bigger seat
- Maximum load 150 kg
- Tilt and height adjustment in the same lever
- Base Ø 600 mm
- Short, medium or long special gas spring,
- metallic
- No accessories can be attached

Salli Expert

For demanding precision work, in e.g. operating theatres or dental surgeries. Ergonomic Salli Expert has a back support with elbow supports and height control by foot as a standard.



- Height adjustment by hand and foot
- Base Ø 540 mm

Salli Twin MultiAdjuster

Small MultiAdjuster

£1058

A-DEC

Dental Stools

For years, A-dec durable seating solutions have been helping dental practitioners sit in a healthy, supported position.



521: Dentist

£1,195



Three layers of flexible seating conform to your every shift and move. Four unique performance zones allow good blood flow to the legs, while setting up the lower lumbar for a proper, healthy torso posture all day long.

- Tilt seat
- Contoured backrest.
- Whisper quiet casters.
- · Adjustment controls.
- Backrest height control. .
- · Upholstery.
- Two cylinder heights (A-dec 500 doctor's stool).
- Height-adjustable foot ring (A-dec 500 assistant's stool).

422 Assistant

A-dec 400 Stools

Iconic durability. You deserve comfort from seating that's also going to last. A-dec 400 doctor's and assistant's stools provide all-day comfort in a durable seating solution.

- Ergonomic tilt.
- Large, anatomically-shaped backrest.
- Easy-to-reach levers.
- Rolled edge.
- Two cylinder heights (A-dec 400 doctor's stool).
- Height-adjustable foot ring (A-dec 400 assistant's stool).
- Adjustable torso support (A-dec 400 assistant's stool).

£960

421: Dentist

522: Assistant

£1.320

£999



www.dmiequipment.ie

equipment@dmi.ie

Lisburn - 028 9260 1000

DENTSPLY SIRONA STOOLS



Hugo, Carl or Theo

Which one will you choose?



Hugo is a key element in the Dentsply Sirona ergonomics program and combines unique technologies. It promotes ergonomic and intuitive sitting and enables you to maintain a healthy posture throughout the treatment process. Dynamic, comfortable, hygienic, and versatile – the perfect compliment to your treatment centre.



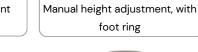
Carl - the all-rounder

The Carl round stool ensures maximum freedom of movement and meets the highest demands in comfort and quality. The round seat features comfortable upholstery and is "seamlessly hygienic.

- 1. Round seat with comfortable upholstery
- 2. Height can be adjusted from any sitting position
- 3. The backrest can be rotated 360°
- 4. Choice of two gas spring lengths



Hugo ManualManual height adjustment



Hugo Manual Plus









Theo - the flexible one

The saddle stool combines the healthy body posture of standing with the benefits of comfortable sitting. The high sitting position allows optimal access to the patient, especially during lower jaw treatments.

£1,095



Upholstery Colours

The elegant world

Carbon* Merlot* Platinum Pacific*

The natural world

Umbra* Sapphire Basalt* Cherry

The vital world

Aloe Aqua Flamingo Orchid*

* Available colors for Lounge upholstery for Theo.

Lisburn - 028 9260 1000

www.dmiequipment.ie



TRONWIND STOOLS



DOCTOR STOOL TD02



Available in PU leather or hand stitch microfibre leather



Backrest

- Step-less Two-Way adjustment, allows vertical alignment for proper lumbar support and dynamic horizontal adjustment
- Tilt adjustable, control/lock by lever switch underneath the seating

Seat (Upholstery)

- High density foam, which ensures shape of the seating stay unchanged for long term
- High Antimicrobial / bacterial & mildew resistance
- Superior abrasion resistance

• Polished aluminum alloy. Luxury and Durable







- Backrest height adjustment
- Backrest tilt adjustment
- Seat height adjustment
- Seat tilt adjustment

ASSISTANT STOOL TD01





Available in PU leather or hand stitch microfibre leather

- Adjustable abdominal support arm with ratchet mechanism to open and close
- Rotating support arm provides stable hand or elbow support
- 360° rotating support arm
- Five-legs dual wheel base for stability and easy movement



TRONWIND AVAILABLE COLOURS







Black Charcoal

Grey

- Swing-out armrest (ratchet system)
- Armrest height adjustment
- Armrest 360° rotation
- Seat height adjustment

Lisburn - 028 9260 1000

www.dmiequipment.ie



